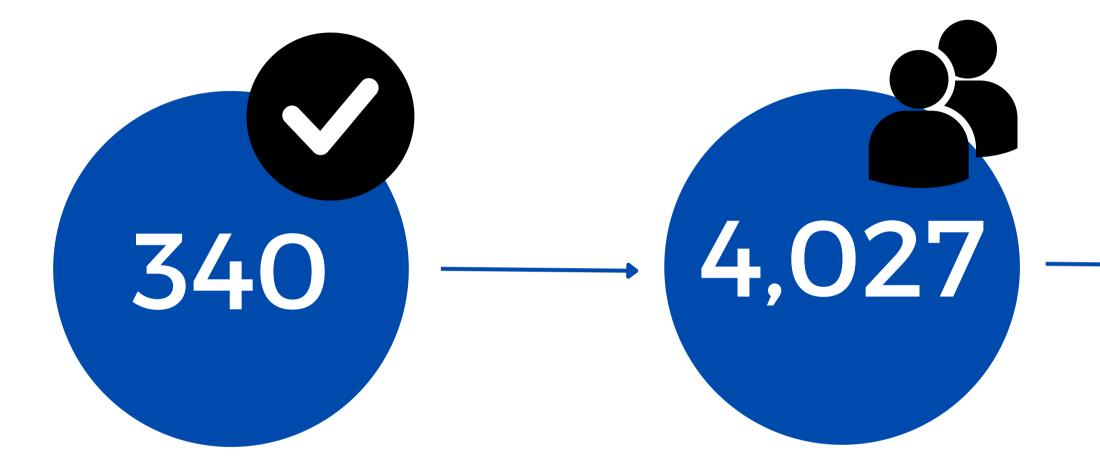
2024 FILM PERMIT COORDINATION YEAR IN REVIEW

CITY OF SEATTLE FILM OFFICE

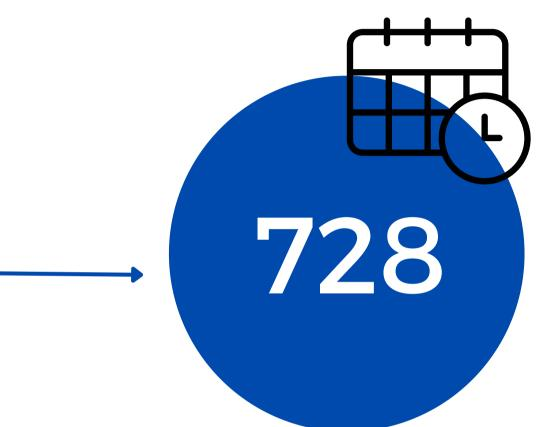


2024 Overview



Permits Coordinated

Local Cast + Crew Hired



Total Filming Days

Permits By Type

*Click Images to Watch



Key Bank "At this Moment" Street Factory Media, Minneapolis, MN

50%

Commercial

Still Photography, Commercial / Advertising, Corporate / Industrial

Documentary, Music Videos, Short Films, Student Films, Web Series

16% Feature Film /Episodic

Feature Film , TV Programming, Web Series

*Content Warning

34%

Other




"What's that Smell?" 2024 Winner - 48 Hour Horror Film Project Filmed Entirely at M5 Creative



Jack in Time For Christmas Workerbee Limited, London

Department Collaboration

Productions filmed at a total of **687** locations city-wide - all of which require coordination with our partner City Departments



78% of all permitted locations required coordination with **SDOT**


This includes the reservation of **812 paid parking** spaces city-wide in 2024 63% of all permitted locations required coordination with Parks and Recreation

Filming occurred in 124 of Seattle's 485 Parks in 2024



16% of all permitted locations required coordination with **SPD**

70 uniformed SPD officers were hired to staff film productions in 2024



20% required coordination with other departments, including: Seattle Center, SPU, SCL, FAS, KC Metro

Where Did Productions Film?

Most-Filmed Neighborhoods




1) Queen Anne 2) Fremont 3) Capitol Hill 4) Downtown 5) Magnolia

Most-Filmed Parks

1) Kerry Park 2) Gas Works Park 3) Discovery Park 4) Volunteer Park 5) Occidental Park



District 3 - District 6 - District 2 -73 District 4 - District 1 - 48 District 5 -



Where Did Productions Come From?

43% were Seattle-based companies

17% were from other parts of **Washington State**

40% were from outside of the state or country



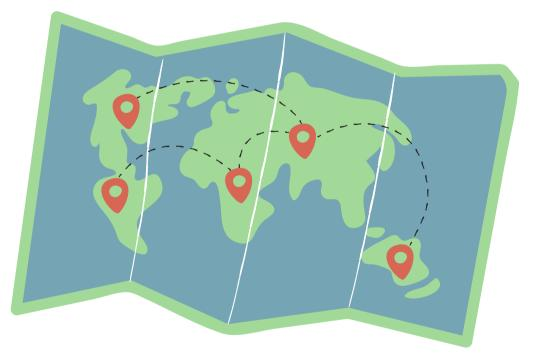
253 productions identified themselves as a small business including 79 different Seattlebased production companies or organizations





Los Angeles, New York, and Washington

DC represented the majority of non-Washington State productions



Furthest distance traveled by a production: 7,749 miles; Pyrmont, Australia

2024 Seattle Film Permit Data

Production Companies by Region	2024		202.	3		2022		2021	
Film permits – Total	340		353		344		378		
Film Permits – Seattle Production Co's	145	42.65%	149	42.21%	153	44.45%	161	42.59%	
Film Permits – WA State production Co's	57	16.80%	64	18.13%	54	15.70%	81	21.43%	
Film Permits – Out of state production Co's	140	40.55%	140	40.23%	137	39.83%	136	35.98%	

Film Production Types	20	24	202	23	202	22	2021	1
Commercial / Advertising	117	34.41%	109	30.88%	90	26.16%	104	27.51%
Corporate / Industrial	18	5.29%	33	9.34%	47	13.66%	53	14.02%
Documentary	40	11.80%	37	10.48%	57	16.57	27	7.14%
Feature Film	14	4.12%	6	1.70%	8	2.33%	11	2.91%
Kiosk	1	0.30%	0	0.00%	0	0.00%	0	0.00%
Music Video	10	3.00%	14	3.97%	16	4.65%	13	3.44%
PSA	15	4.41%	7	1.98%	3	0.87%	3	0.79%
Short Film	39	11.47%	38	10.77%	19	5.52%	30	7.94%
Still Photography	37	10.90%	53	15.01%	53	15.41%	70	18.52%
Student Film	9	2.65%	11	3.12%	12	3.49%	20	5.29%
TV - Other	9	2.65%	14	3.97%	4	1.16%	7	1.85%
TV - Reality	10	3.00%	10	2.83%	12	3.49%	13	3.44%
TV - Series	7	2.06%	3	0.85%	6	1.74%	8	2.12%
VR / AR	0	0.00%	0	0.00%	0	0.00%	2	0.53%
Web Series	14	4.12%	18	5.10%	17	4.94%	17	4.50%

700 Fifth Avenue, Suite 5752 | PO Box 94708 | Seattle, WA 98124-4708 206-684-8993 |seattle.gov/filmandmusic The City of Seattle encourages everyone to participate. For accommodations or accessibility information, contact oed@seattle.gov.



Filming Category	2024	2023	2022	2021
Commercial / Corporate	50.59%	55.24%	55.23%	60.05%
Feature Film / Episodic	15.89%	14.44%	13.66%	14.81%
Other	33.52%	30.32%	31.11%	25.13%
Shoot Type – Number of Times Permitted	2024	2023	2022	2021
Standard Filming on Location	363	409	377	384
Low Impact Filming	165	156	167	214
Parking Only Request	79	84	85	97
Filming with a Drone	79	61	53	49
Local Cast + Crew				
Hires / # of Days Filming 202	24 2023	2022	2021	
Local Cast + Crew Hires4,0# of Filming Days72	-	5 4,725 755	5,504 905	



City of Seattle Department Coordination	2024		2023		2022		2	2021
Department	# of Permits Coordinated	Percent of Total Permits						
Parks	267	78%	194	54.96%	167	48.55%	197	52.12%
SDOT	215	63%	106	30.03%	111	32.27%	126	33.33%
SPD	55	16%	25	7.09%	22	6.39%	19	5.03%
Seattle Center	16	4%	24	6.80%	22	6.39%	13	3.44%
SPU	3	1%	6	1.70%	3	0.87%	4	1.05%
Seattle City Light	2	1%	6	1.70%	6	1.74%	5	1.32%
KC Metro	5	1.50%	3	0.85%	6	1.74%	7	1.85%
FAS	4	1.17	194	54.96%	2	0.58%	4	1.06%
M5 Creative	15	4.41%	N/A		N/A		N/A	

Seattle Office of Economic Development

2024 Top Neighborhoods

Neighborhood	# of Times Permitted
Queen Anne	83
Fremont	53
Capitol Hill	49
Downtown	41
Magnolia	35

2024 Top Council Districts

Council District	# of Times Permitted
District 7	221
District 3	90
District 6	81
District 2	73
District 4	57
District 1	48
District 5	10

2024 Top Parks

Park	# of Times Permitted
Kerry Park	40
Gas Works Park	32
Discovery Park	31
Volunteer Park	18
Occidental Park	17

700 Fifth Avenue, Suite 5752 | PO Box 94708 | Seattle, WA 98124-4708 206-684-8993 |seattle.gov/filmandmusic The City of Seattle encourages everyone to participate. For accommodations or accessibility information, contact oed@seattle.gov.